Time	#	Event Category	Lane 1	Lane 2	Lane 3	Lane 4	Lane 5	Lane 6	Lane 7
9:00:00 AM	2, 5	W4+	No Entry	LBRA (Unknown)	NAC (Kelly)	CCHS (Crousore)	Casitas (Gerard)	CCHS (Alberton)	A
		Winning Time (Only!) Split Times		00:45.2	00:01.4	03:51.6	00:17.5	00:11.3	
		Finish Time 1st Place Time	03:51.6	04:36.8	03:53.0	03:51.6	04:09.1	04:02.9	
Ha	F	Age p 2X / 4+ for 1000 Meters inish Time - Handicapped Place Time - Handicapped	0 00:00.0 03:51.6	0 00:00.0 04:36.8	34 0:01.1 03:51.9	0 00:00.0 03:51.6	44 0:06.3 04:02.8	0 00:00.0 04:02.9	

Results Event # 2, 5 - W4+

	,						
Check Sort Order	Raw Time	Name	Lane	Place	Time	Name	Lane
1st boat	03:51.6	CCHS (Crousore)	Lane 4	1st	03:51.6	CCHS (Crousore)	Lane 4
2nd boat	03:53.0	NAC (Kelly)	Lane 3	2nd	03:51.9	NAC (Kelly)	Lane 3
3rd boat	04:02.9	CCHS (Alberton)	Lane 6	3rd	04:02.8	Casitas (Gerard)	Lane 5
4th boat	04:09.1	Casitas (Gerard)	Lane 5	4th	04:02.9	CCHS (Alberton)	Lane 6
5th boat	04:36.8	LBRA (Unknown)	Lane 2	5th	04:36.8	LBRA (Unknown)	Lane 2
6th boat		No Entry	Lane 1	6th		No Entry	Lane 1

Time	#	Event Category	Lane 1	Lane 2	Lan	e 3	Lane 4	Lane 5	Lane 6	Lane 7
9:10:00 AM	2, 5	W4+	No Entry	BCT (Glidden)	SDRC	(Yee)	BCT (Parsons)	SDRC (Collorafi)	NSBR (Chadwell)	В
		Winning Time (Only!) Split Times		00:12.3	00:1	3.0	00:20.6	00:16.1	03:47.4	
		Finish Time 1st Place Time	03:47.4	03:59.7	04:0	0.4	04:08.0	04:03.5	03:47.4	
Ha		Age p 2X / 4+ for 1000 Meters inish Time - Handicapped	0 00:00.0	49 0:10.5 03:49.2	55 0:16 03:4	5.9	53 0:14.6 03:53.4	50 0:11.4 03:52.1	46 0:07.8 03:39.6	
	1st P	Place Time - Handicapped	03:39.6							

Results Event # 2, 5 - W4+

Order	Raw Time	Name	Lane
1st boat	03:47.4	NSBR (Chadwell)	Lane 6
2nd boat	03:59.7	BCT (Glidden)	Lane 2
3rd boat	04:00.4	SDRC (Yee)	Lane 3
4th boat	04:03.5	SDRC (Collorafi)	Lane 5
5th boat	04:08.0	BCT (Parsons)	Lane 4
6th boat		No Entry	Lane 1

Place	Time	Name	Lane
1st	03:39.6	NSBR (Chadwell)	Lane 6
2nd	03:43.5	SDRC (Yee)	Lane 3
3rd	03:49.2	BCT (Glidden)	Lane 2
4th	03:52.1	SDRC (Collorafi)	Lane 5
5th	03:53.4	BCT (Parsons)	Lane 4
6th		No Entry	Lane 1

Time	#	Event Category	Lane 1	Lane 2	Lane 3	Lane 4	Lane 5	Lane 6	Lane 7
9:20:00 AM	3, 42	M1x	No Entry	LBRA (Zagzebski)	LBRA (Nunn)	LBRA (Mets)	CCHS (Green)	No Entry	С
		Winning Time (Only!) Split Times		00:25.5	03:36.6	00:10.2	00:51.9		
		Finish Time 1st Place Time	03:36.6	04:02.1	03:36.6	03:46.9	04:28.5		
Ha	Fi	Age p 1X / 2- for 1000 Meters nish Time - Handicapped lace Time - Handicapped	0 00:00.0 03:33.6	45 0:08.1 03:54.0	38 0:03.0 03:33.6	42 0:05.6 03:41.3	0 00:00.0 04:28.5	0 00:00.0	

Results Event # 3, 42 - M1x

Order	Raw Time	Name	Lane	Place	Time	Name	Lane
1st boat	03:36.6	LBRA (Nunn)	Lane 3	1st	03:33.6	LBRA (Nunn)	Lane 3
2nd boat	03:46.9	LBRA (Mets)	Lane 4	2nd	03:41.3	LBRA (Mets)	Lane 4
3rd boat	04:02.1	LBRA (Zagzebski)	Lane 2	3rd	03:54.0	LBRA (Zagzebski)	Lane 2
4th boat	04:28.5	CCHS (Green)	Lane 5	4th	04:28.5	CCHS (Green)	Lane 5
5th boat		No Entry	Lane 1	5th		No Entry	Lane 1
6th boat		No Entry	Lane 6	6th		No Entry	Lane 6

Time	#	Event Category	Lane 1	Lane 2	Lane 3	Lane 4	Lane 5	Lane 6	Lane 7
9:30:00 AM	3, 42	M1x	No Entry	LBRA (Jacobs)	LARC (Frick)	Casitas (Tanhauser)	LBRA (Macias)	No Entry	D
		Winning Time (Only!) Split Times		00:11.1	03:50.3	00:56.7	00:29.5		
		Finish Time 1st Place Time	03:50.3	04:01.4	03:50.3	04:47.0	04:19.8		
Ha	Fi	Age p 1X / 2- for 1000 Meters hish Time - Handicapped ace Time - Handicapped	0 00:00.0 03:17.9	62 0:30.6 03:30.8	63 0:32.4 03:17.9	83 01:02.7 03:44.3	46 0:09.0 04:10.8	0 00:00.0	

Results Event # 3, 42 - M1x

Order	Raw Time	Name	Lane	
1st boat	03:50.3	LARC (Frick)	Lane 3	
2nd boat	04:01.4	LBRA (Jacobs)	Lane 2	
3rd boat	04:19.8	LBRA (Macias)	Lane 5	
4th boat	04:47.0	Casitas (Tanhauser)	Lane 4	
5th boat		No Entry	Lane 1	
6th boat		No Entry	Lane 6	

Place	Time	Name	Lane	
1st	03:17.9	LARC (Frick)	Lane 3	
2nd	03:30.8	LBRA (Jacobs)	Lane 2	
3rd	03:44.3	Casitas (Tanhauser)	Lane 4	
4th	04:10.8	LBRA (Macias)	Lane 5	
5th		No Entry	Lane 1	
6th		No Entry	Lane 6	

Time	#	Event Category	Lane 1	Lane 2	Lane 3	Lane 4	Lane 5	Lane 6	Lane 7
9:40:00 AM	6, 9, 46	M4+	No Entry	CCHS (Crousore)	NSBR (Root)	SDRC (Randall)	Casitas (Brewer)	CCHS (De La Morandiere)	E
		Winning Time (Only!)		03:23.2					
Split Times				00:08.7	00:33.5	00:11.9	00:51.2		
	Finish Time			03:23.2	03:31.9	03:56.7	03:35.1	04:14.4	
		1st Place Time	03:23.2						
		٨٥٥	0	0	49	67	57	0	
		Age	0	0		• ·	•	-	
Ha	Handicap 2X / 4+ for 1000 Meters Finish Time - Handicapped 1st Place Time - Handicapped		00:00.0	00:00.0	0:10.5	0:34.6	0:19.4	00:00.0	
				03:23.2	03:21.4	03:22.1	03:15.7	04:14.4	
			03:15.7						

Results Event # 6, 9, 46 - M4+

Order	Raw Time	Name	Lane
1st boat	03:23.2	CCHS (Crousore)	Lane 2
2nd boat	03:31.9	NSBR (Root)	Lane 3
3rd boat	03:35.1	Casitas (Brewer)	Lane 5
4th boat	03:56.7	SDRC (Randall)	Lane 4
5th boat	04:14.4	CCHS (De La Morandiere)	Lane 6
6th boat		No Entry	Lane 1

Place	Time	Name	Lane
1st	03:15.7	Casitas (Brewer)	Lane 5
2nd	03:22.1	SDRC (Randall)	Lane 4
3rd	03:21.4	NSBR (Root)	Lane 3
4th	03:23.2	CCHS (Crousore)	Lane 2
5th	04:14.4	CCHS (De La Morandiere)	Lane 6
6th		No Entry	Lane 1

Time	#	Event Category	Lane 1	Lane 2	Lane 3	Lane 4	Lane 5	Lane 6	Lane 7
9:50:00 AM	12	WY4x	No Entry	NSBR (Burton)	RowLA (Santillan)	RowLA (Moreno)	CCHS (Endres)	No Entry	F
		Winning Time (Only!)					03:34.1		
		Split Times		00:02.5	00:33.8	00:01.8			
		Finish Time		03:36.5	04:07.9	03:35.9	03:34.1		
		1st Place Time	03:34.1						
		Age	0	0	0	0	0	0	
Ha	ndica	p 4X / 8+ for 1000 Meters	00:00.0	00:00.0	00:00.0	00:00.0	00:00.0	00:00.0	
	F	inish Time - Handicapped		03:36.5	04:07.9	03:35.9	03:34.1		
	1st F	Place Time - Handicapped	03:34.1						

Results Event # 12 - WY4x

Place	Time	Name	Lane
1st Place	03:34.1	CCHS (Endres)	Lane 5
2nd Place	03:35.9	RowLA (Moreno)	Lane 4
3rd Place	03:36.5	NSBR (Burton)	Lane 2
4th Place	04:07.9	RowLA (Santillan)	Lane 3
5th Place		No Entry	Lane 1
6th Place		No Entry	Lane 6

Time	#	Event Category	Lane 1	Lane 2	Lane 3	Lane 4	Lane 5	Lane 6	Lane 7
10:00:00 AM	13	WYN4x+	No Entry	No Entry	CCHS (Shane)	RowLA (Castillo)	No Entry	No Entry	G
10.00.00 AM	10	VV IIN I AT	NO Entry	NO Entry		Rower (Castillo)	NO Entry	NO Entry	0
		Winning Time (Only!)				04:06.1			
		Split Times			00:22.6				
		Finish Time			04:28.7	04:06.1			
		1st Place Time	04:06.1						
		Age	0	0	0	0	0	0	
Ha	ndica	p 4X / 8+ for 1000 Meters		00:00.0	00:00.0	00:00.0	00:00.0	00:00.0	
	F	inish Time - Handicapped			04:28.7	04:06.1			
	1st F	Place Time - Handicapped	04:06.1						

Results Event # 13 - WYN4x+

_	Place	Time	Name	Lane
	1st Place	04:06.1	RowLA (Castillo)	Lane 4
	2nd Place	04:28.7	CCHS (Shane)	Lane 3
	3rd Place		No Entry	Lane 1
	4th Place		No Entry	Lane 2
	5th Place		No Entry	Lane 5
	6th Place		No Entry	Lane 6

Time	#	Event Category	Lane 1	Lane 2	Lane 3	Lane 4	Lane 5	Lane 6	Lane 7
10:10:00 AM	14a	W8+	No Entry	NSBR (Chadwell)	LARC (Nomang)	LARC (Fisher)	NAC (Lawrence)	No Entry	н
		Winning Time (Only!)					03:27.8		
		Split Times		00:03.2	00:11.3	00:15.3			
		Finish Time		03:31.0	03:39.1	03:43.1	03:27.8		
		1st Place Time	03:27.8						
		Age	0	47	46	41	48	0	
Ha	ndica	p 4X / 8+ for 1000 Meters	00:00.0	0:08.0	0:07.2	0:03.9	0:08.8	00:00.0	
	F	inish Time - Handicapped		03:23.0	03:31.9	03:39.2	03:19.0		
	1st P	lace Time - Handicapped	03:19.0						

Results Event # 14a - W8+

Raw Time Order Name Lane Place Time Name Lane 1st boat 03:27.8 NAC (Lawrence) Lane 5 1st 03:19.0 NAC (Lawrence) Lane 5 2nd boat Lane 2 03:31.0 NSBR (Chadwell) 2nd 03:23.0 NSBR (Chadwell) Lane 2 Lane 3 03:31.9 3rd boat 03:39.1 LARC (Nomang) 3rd LARC (Nomang) Lane 3 4th 4th boat 03:43.1 LARC (Fisher) Lane 4 03:39.2 LARC (Fisher) Lane 4 5th boat No Entry Lane 1 5th No Entry Lane 1 6th boat No Entry Lane 6 6th No Entry Lane 6

Time	#	Event Category	Lane 1	Lane 2	Lane 3	Lane 4	Lane 5	Lane 6	Lane 7
10:20:00 AM	14b	W8+	No Entry	BCT (Parsons)	NAC (Hund)	SDRC (Yee)	NAC (Teaford)	No Entry	I
		Winning Time (Only!)			03:35.8				
		Split Times		00:14.7		00:05.9	00:25.7		
		Finish Time		03:50.5	03:35.8	03:41.8	04:01.6		
		1st Place Time	03:35.8						
		Age	0	52	48	51	63	0	
Ha	ndica	p 4X / 8+ for 1000 Meters	00:00.0	0:12.5	0:08.8	0:11.5	0:25.9	00:00.0	
	Fi	inish Time - Handicapped		03:38.0	03:27.0	03:30.3	03:35.7		
	1st P	lace Time - Handicapped	03:27.0						

Results Event # 14b - W8+

Raw Time Order Name Lane Place Time Name Lane 1st boat 03:35.8 03:27.0 NAC (Hund) Lane 3 1st NAC (Hund) Lane 3 2nd boat Lane 4 03:41.8 SDRC (Yee) 2nd 03:30.3 SDRC (Yee) Lane 4 Lane 2 3rd boat 03:50.5 BCT (Parsons) 3rd 03:35.7 NAC (Teaford) Lane 5 4th 4th boat 04:01.6 NAC (Teaford) Lane 5 03:38.0 BCT (Parsons) Lane 2 5th boat No Entry Lane 1 5th No Entry Lane 1 6th boat No Entry Lane 6 6th No Entry Lane 6

Time	#	Event Category	Lane 1	Lane 2	Lane 3	Lane 4	Lane 5	Lane 6	Lane 7
10:30:00 AM	15	MO2-	No Entry	No Entry	LBRA (Pagnanelli)	SDRC (Watson)	Unaffiliated (Matus)	No Entry	J
		Winning Time (Only!) Split Times			00:10.6	00:05.2	03:29.1		
		Finish Time 1st Place Time	03:29.1		03:39.7	03:34.3	03:29.1		
Ha	F	Age ap 1X / 2- for 1000 Meters inish Time - Handicapped Place Time - Handicapped	0 00:00.0 03:29.1	0 00:00.0	0 00:00.0 03:39.7	0 00:00.0 03:34.3	0 00:00.0 03:29.1	0 00:00.0	

Results Event # 15 - MO2-

 Place	Time	Name	Lane
1st Place	03:29.1	Unaffiliated (Matus)	Lane 5
2nd Place	03:34.3	SDRC (Watson)	Lane 4
3rd Place	03:39.7	LBRA (Pagnanelli)	Lane 3
4th Place		No Entry	Lane 1
5th Place		No Entry	Lane 2
6th Place		No Entry	Lane 6

Time	#	Event Category	Lane 1	Lane 2	Lane 3	Lane 4	Lane 5	Lane 6	Lane 7
10:40:00 AM	16a	WY2x	No Entry	SoCal (Poljak)	RowLA (Viviani)	CCHS (Van de Grift)	RowLA (Schumaker)	CCHS (Endres)	к
		Winning Time (Only!) Split Times		00:05.1	03:29.1	00:17.1	00:04.3	00:26.6	
		Finish Time 1st Place Time	03:29.1	03:34.2	03:29.1	03:46.2	03:33.4	03:55.7	
На	F	Age p 2X / 4+ for 1000 Meters inish Time - Handicapped Place Time - Handicapped	0 00:00.0 03:29.1	0 00:00.0 03:34.2	0 00:00.0 03:29.1	0 00:00.0 03:46.2	0 00:00.0 03:33.4	0 00:00.0 03:55.7	

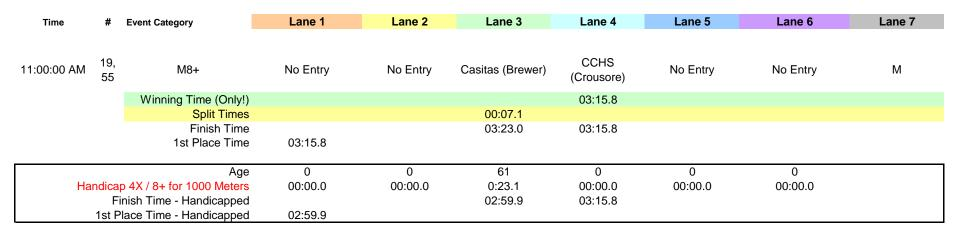
Results Event # 16a - WY2x

_	Place	Time	Name	Lane
	1st Place	03:29.1	RowLA (Viviani)	Lane 3
	2nd Place	03:33.4	RowLA (Schumaker)	Lane 5
	3rd Place	03:34.2	SoCal (Poljak)	Lane 2
	4th Place	03:46.2	CCHS (Van de Grift)	Lane 4
	5th Place	03:55.7	CCHS (Endres)	Lane 6
	6th Place		No Entry	Lane 1

Time	#	Event Category	Lane 1	Lane 2	Lane 3	Lane 4	Lane 5	Lane 6	Lane 7
10:50:00 AM	16b	WY2x	No Entry	CCHS (Duvall)	CCHS (Izzo)	RowLA (Rodgers)	CCHS (Alberton)	No Entry	L
		Winning Time (Only!)				04:02.0			
		Split Times		00:30.6					
		Finish Time		04:32.6		04:02.0			
		1st Place Time	04:02.0						
r		A	0	0	0	0	0	0	
		Age	0	0	0	0	0	0	
На		p 2X / 4+ for 1000 Meters	00:00.0	00:00.0	00:00.0	00:00.0	00:00.0	00:00.0	
	F	inish Time - Handicapped		04:32.6		04:02.0			
	1st P	Place Time - Handicapped	04:02.0						

Results Event # 16b - WY2x

_	Place	Time	Name	Lane
	1st Place	04:02.0	RowLA (Rodgers)	Lane 4
	2nd Place	04:32.6	CCHS (Duvall)	Lane 2
	3rd Place		No Entry	Lane 1
	4th Place		CCHS (Izzo)	Lane 3
	5th Place		CCHS (Alberton)	Lane 5
	6th Place		No Entry	Lane 6



Results Event # 19, 55 - M8+

Order	Raw Time	Name	Lane
1st boat	03:15.8	CCHS (Crousore)	Lane 4
2nd boat	03:23.0	Casitas (Brewer)	Lane 3
3rd boat		No Entry	Lane 1
4th boat		No Entry	Lane 2
5th boat		No Entry	Lane 5
6th boat		No Entry	Lane 6

Time	#	Event Category	Lane 1	Lane 2	Lane 3	Lane 4	Lane 5	Lane 6	Lane 7
11:30:00 AM	23a	WO1x (2000)	No Entry	LBRA (Gough)	RowLA (Abrieu Motta)	SoCal (Poljak)	RowLA (Rhyner)	No Entry	A
		Winning Time (Only!) Split Times		00:57.7	08:40.2	00:40.9	00:21.7		
		Finish Time 1st Place Time	08:40.2	09:37.9	08:40.2	09:21.0	09:01.9		
Ha	F	Age ap 1X / 2- for 2000 Meters inish Time - Handicapped lace Time - Handicapped	0 00:00.0 08:40.2	0 00:00.0 09:37.9	0 00:00.0 08:40.2	0 00:00.0 09:21.0	0 00:00.0 09:01.9	0 00:00.0	

Results Event # 23a - WO1x (2000)

Place	Time	Name	Lane
1st Place	08:40.2	RowLA (Abrieu Motta)	Lane 3
2nd Place	09:01.9	RowLA (Rhyner)	Lane 5
3rd Place	09:21.0	SoCal (Poljak)	Lane 4
4th Place	09:37.9	LBRA (Gough)	Lane 2
5th Place		No Entry	Lane 1
6th Place		No Entry	Lane 6

Time	#	Event Category	Lane 1	Lane 2	Lane 3	Lane 4	Lane 5	Lane 6	Lane 7
11:40:00 AM	23b	WO1x (2000)	No Entry	SoCal (McGill)	RowLA (Viviani)	NSBR (Fearnley)	Narragansett (Kennedy)	No Entry	В
		Winning Time (Only!)				08:28.1			
		Split Times		00:19.4	00:41.8		00:12.5		
		Finish Time		08:47.5	09:09.9	08:28.1	08:40.6		
		1st Place Time	08:28.1						
		Age	0	0	0	0	0	0	
Ha	Handicap 1X / 2- for 2000 Meters Finish Time - Handicapped		00:00.0	00:00.0	00:00.0	00:00.0	00:00.0	00:00.0	
				08:47.5	09:09.9	08:28.1	08:40.6		
	1st P	Place Time - Handicapped	08:28.1						

Results Event # 23b - WO1x (2000)

Place	Time	Name	Lane
1st Place	08:28.1	NSBR (Fearnley)	Lane 4
2nd Place	08:40.6	Narragansett (Kennedy)	Lane 5
3rd Place	08:47.5	SoCal (McGill)	Lane 2
4th Place	09:09.9	RowLA (Viviani)	Lane 3
5th Place		No Entry	Lane 1
6th Place		No Entry	Lane 6

Time	#	Event Category	Lane 1	Lane 2	Lane 3	Lane 4	Lane 5	Lane 6	Lane 7
11:50:00 AM	25	MO1x (2000)	No Entry	RowLA (Viera Motta)	BRC (Palmquist)	LBRA (Macias)	NSBR (Root)	No Entry	С
		Winning Time (Only!)			08:25.4				
	Split Tir						00:05.6		
		Finish Time			08:25.4		08:31.0		
		1st Place Time	08:25.4						
		Age	0	0	0	0	0	0	
Handi		ap 1X / 2- for 2000 Meters	00:00.0	00:00.0	00:00.0	00:00.0	00:00.0	00:00.0	
	F	inish Time - Handicapped			08:25.4		08:31.0		
	1st F	Place Time - Handicapped	08:25.4						

Results Event # 25 - MO1x (2000)

 Place	Time	Name	Lane
1st Place	08:25.4	BRC (Palmquist)	Lane 3
2nd Place	08:31.0	NSBR (Root)	Lane 5
3rd Place		No Entry	Lane 1
4th Place		RowLA (Viera Motta)	Lane 2
5th Place		LBRA (Macias)	Lane 4
6th Place		No Entry	Lane 6

Time	#	Event Category	Lane 1	Lane 2	Lane 3	Lane 4	Lane 5	Lane 6	Lane 7
12:00:00 PM	26, 31, 34	W8+ (2000)	No Entry	No Entry	SDRC (Yee)	CCHS (Crousore)	NAC (Teaford)	No Entry	D
		Winning Time (Only!)			08:08.9				
		Split Times				00:13.3	00:27.7		
		Finish Time			08:08.9	08:22.2	08:36.6		
		1st Place Time	08:08.9						
		Age	0	0	53	0	59	0	
Ha	ndica	p 4X / 8+ for 2000 Meters	00:00.0	00:00.0	00:27.0	00:00.0	00:41.0	00:00.0	
	F	inish Time - Handicapped			07:41.9	08:22.2	07:55.6		
	1st F	Place Time - Handicapped	07:41.9						

Results Event # 26, 31, 34 - W8+ (2000)

Order	Raw Time	Name	Lane	Place	Time	Name	Lane
1st boat	08:08.9	SDRC (Yee)	Lane 3	1st	07:41.9	SDRC (Yee)	Lane 3
2nd boat	08:22.2	CCHS (Crousore)	Lane 4	2nd	07:55.6	NAC (Teaford)	Lane 5
3rd boat	08:36.6	NAC (Teaford)	Lane 5	3rd	08:22.2	CCHS (Crousore)	Lane 4
4th boat		No Entry	Lane 1	4th		No Entry	Lane 1
5th boat		No Entry	Lane 2	5th		No Entry	Lane 2
6th boat		No Entry	Lane 6	6th		No Entry	Lane 6

Time	#	Event Category	Lane 1	Lane 2	Lane 3	Lane 4	Lane 5	Lane 6	Lane 7
12:10:00 PM	26, 31, 34	W8+ (2000)	No Entry	No Entry	NAC (Lawrence)	CCHS (Izzo)	LBRA (Elder)	No Entry	E
		Winning Time (Only!)				07:30.3			
		Split Times			00:07.2		00:34.1		
		Finish Time			07:37.5	07:30.3	08:04.5		
		1st Place Time	07:30.3						
		A	0	0	48	0	52	0	
		Age	•	•	-	•	-	° °	
		p 4X / 8+ for 2000 Meters	00:00.0	00:00.0	00:17.6	00:00.0	00:25.0	00:00.0	
		inish Time - Handicapped			07:19.9	07:30.3	07:39.5		
	1st P	lace Time - Handicapped	07:19.9						

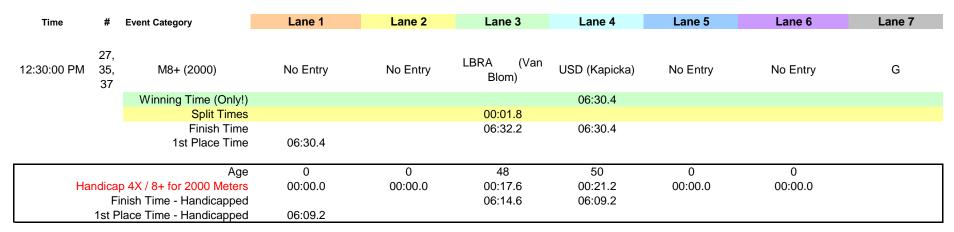
Results Event # 26, 31, 34 - W8+ (2000)

Order	Raw Time	Name	Lane	Place	Time	Name	Lane
1st boat	07:30.3	CCHS (Izzo)	Lane 4	1st	07:19.9	NAC (Lawrence)	Lane 3
2nd boat	07:37.5	NAC (Lawrence)	Lane 3	2nd	07:30.3	CCHS (Izzo)	Lane 4
3rd boat	08:04.5	LBRA (Elder)	Lane 5	3rd	07:39.5	LBRA (Elder)	Lane 5
4th boat		No Entry	Lane 1	4th		No Entry	Lane 1
5th boat		No Entry	Lane 2	5th		No Entry	Lane 2
6th boat		No Entry	Lane 6	6th		No Entry	Lane 6

Time #	Event Category	Lane 1	Lane 2	Lane 3	Lane 4	Lane 5	Lane 6	Lane 7
12:20:00 PM Ent		No Entry	F					
	Winning Time (Only!) Split Times							
	Finish Time 1st Place Time	00:00.0						
	Age	0	0	0	0	0	0	
	cap 1X / 2- for 2000 Meters Finish Time - Handicapped	00:00.0	00:00.0	00:00.0	00:00.0	00:00.0	00:00.0	
1st	Place Time - Handicapped	00:00.0						

Results Event # No Entry - BREAK

Place	Time	Name	Lane
1st Place		No Entry	Lane 1
2nd Place		No Entry	Lane 2
3rd Place		No Entry	Lane 3
4th Place		No Entry	Lane 4
5th Place		No Entry	Lane 5
6th Place		No Entry	Lane 6



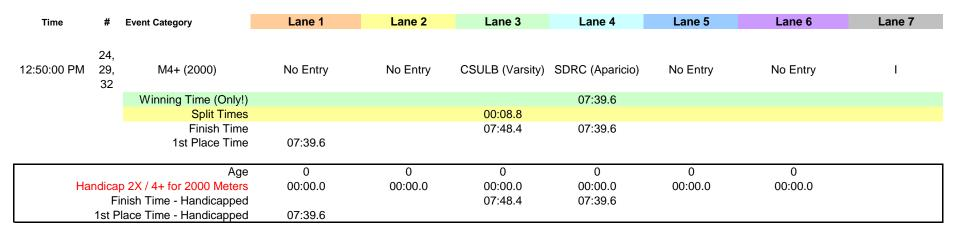
Results Event # 27, 35, 37 - M8+ (2000)

Order	Raw Time	Name	Lane	Place	Time	Name	Lane
1st boat	06:30.4	USD (Kapicka)	Lane 4	1st	06:09.2	USD (Kapicka)	Lane 4
2nd boat	06:32.2	LBRA (Van Blom)	Lane 3	2nd	06:14.6	LBRA (Van Blom)	Lane 3
3rd boat		No Entry	Lane 1	3rd		No Entry	Lane 1
4th boat		No Entry	Lane 2	4th		No Entry	Lane 2
5th boat		No Entry	Lane 5	5th		No Entry	Lane 5
6th boat		No Entry	Lane 6	6th		No Entry	Lane 6

Time	#	Event Category	Lane 1	Lane 2	Lane 3	Lane 4	Lane 5	Lane 6	Lane 7
12:40:00 PM	27, 35, 37	M8+ (2000)	No Entry	No Entry	CCHS (Llagas)	CSULB (Unknown)	No Entry	No Entry	н
		Winning Time (Only!)				07:00.8			
		Split Times			00:20.5				
		Finish Time			07:21.3	07:00.8			
		1st Place Time	07:00.8						
		Age	0	0	0	0	0	0	
Ha	ndica	p 4X / 8+ for 2000 Meters	00:00.0	00:00.0	00:00.0	00:00.0	00:00.0	00:00.0	
	Fi	inish Time - Handicapped			07:21.3	07:00.8			
	1st P	lace Time - Handicapped	07:00.8						

Results Event # 27, 35, 37 - M8+ (2000)

Place	Time	Name	Lane
1st Place	07:00.8	CSULB (Unknown)	Lane 4
2nd Place	07:21.3	CCHS (Llagas)	Lane 3
3rd Place		No Entry	Lane 1
4th Place		No Entry	Lane 2
5th Place		No Entry	Lane 5
6th Place		No Entry	Lane 6



Results Event # 24, 29, 32 - M4+ (2000)

Place	Time	Name	Lane
1st Place	07:39.6	SDRC (Aparicio)	Lane 4
2nd Place	07:48.4	CSULB (Varsity)	Lane 3
3rd Place		No Entry	Lane 1
4th Place		No Entry	Lane 2
5th Place		No Entry	Lane 5
6th Place		No Entry	Lane 6

Time	#	Event Category	Lane 1	Lane 2	Lane 3	Lane 4	Lane 5	Lane 6	Lane 7
1:00:00 PM	24, 29, 32	M4+ (2000)	No Entry	No Entry	CCHS (Crousore)	CSULB (Novice)	No Entry	No Entry	J
		Winning Time (Only!)			07:36.7				
		Split Times				01:50.6			
		Finish Time			07:36.7	09:27.4			
		1st Place Time	07:36.7						
		Age	0	0	0	0	0	0	
Ha	andica	p 2X / 4+ for 2000 Meters	00:00.0	0.00:00	00:00.0	00:00.0	00:00.0	00:00.0	
	F	inish Time - Handicapped			07:36.7	09:27.4			
	1st F	Place Time - Handicapped	07:36.7						

Results Event # 24, 29, 32 - M4+ (2000)

Place	Time	Name	Lane
1st Place	07:36.7	CCHS (Crousore)	Lane 3
2nd Place	09:27.4	CSULB (Novice)	Lane 4
3rd Place		No Entry	Lane 1
4th Place		No Entry	Lane 2
5th Place		No Entry	Lane 5
6th Place		No Entry	Lane 6

Time	#	Event Category	Lane 1	Lane 2	Lane 3	Lane 4	Lane 5	Lane 6	Lane 7
1:10:00 PM	39	W2x	Casitas (Pratt)	NSBR (Chadwell)	NSBR (Plon)	SDRC (Penninga)	Casitas (Gerard)	SDRC (Pederson)	А
		Winning Time (Only!)		03:52.4					
		Split Times	00:18.6		00:39.1		00:06.0	00:17.9	
		Finish Time	04:11.0	03:52.4	04:31.5		03:58.4	04:10.3	
		1st Place Time	03:52.4						
		Age	34	55	64	48	43	53	
Ha	ndica	p 2X / 4+ for 1000 Meters	0:01.1	0:16.9	0:29.6	0:09.5	0:05.5	0:14.6	
	F	inish Time - Handicapped	04:09.9	03:35.5	04:01.9		03:52.9	03:55.7	
		Place Time - Handicapped	03:35.5						

Results Event # 39 - W2x

Check Sort

Order	Raw Time	Name	Lane	
1st boat	03:52.4	NSBR (Chadwell)	Lane 2	
2nd boat	03:58.4	Casitas (Gerard)	Lane 5	
3rd boat	04:10.3	SDRC (Pederson)	Lane 6	
4th boat	04:11.0	Casitas (Pratt)	Lane 1	
5th boat	04:31.5	NSBR (Plon)	Lane 3	
6th boat		SDRC (Penninga)	Lane 4	

Place	Time	Name	Lane
1st	03:35.5	NSBR (Chadwell)	Lane 2
2nd	03:52.9	Casitas (Gerard)	Lane 5
3rd	03:55.7	SDRC (Pederson)	Lane 6
4th	04:01.9	NSBR (Plon)	Lane 3
5th	04:09.9	Casitas (Pratt)	Lane 1
6th		SDRC (Penninga)	Lane 4

Time	#	Event Category	Lane 1	Lane 2	Lane 3	Lane 4	Lane 5	Lane 6	Lane 7
	10					5			_
2:00:00 PM	43	WYN2x	No Entry	No Entry	CCHS (Kulchar)	RowLA (Welch)	No Entry	No Entry	В
		Winning Time (Only!)				04:13.6			
		Split Times			00:04.7				
		Finish Time			04:18.4	04:13.6			
		1st Place Time	04:13.6						
		Age	0	0	0	0	0	0	
Ha	ndica	p 2X / 4+ for 1000 Meters	00:00.0	00:00.0	00:00.0	00:00.0	00:00.0	00:00.0	
	F	inish Time - Handicapped			04:18.4	04:13.6			
	1st P	Place Time - Handicapped	04:13.6						

Results Event # 43 - WYN2x

_	Place	Time	Name	Lane
	1st Place	04:13.6	RowLA (Welch)	Lane 4
	2nd Place	04:18.4	CCHS (Kulchar)	Lane 3
	3rd Place		No Entry	Lane 1
	4th Place		No Entry	Lane 2
	5th Place		No Entry	Lane 5
	6th Place		No Entry	Lane 6

Time	#	Event Category	Lane 1	Lane 2	Lane 3	Lane 4	Lane 5	Lane 6	Lane 7
2:10:00 PM	11, 44, 49	M2x	No Entry	No Entry	LBRA (Jacobs)	NSBR (Genest)	LBRA (Nunn)	No Entry	С
		Winning Time (Only!)					03:20.6		
		Split Times			00:02.9	00:01.3			
		Finish Time			03:23.5	03:21.9	03:20.6		
		1st Place Time	03:20.6						
		Age	0	0	45	39	40	0	
Ha	ndica	p 2X / 4+ for 1000 Meters	00:00.0	00:00.0	0:07.0	0:03.1	0:03.7	00:00.0	
	Fi	inish Time - Handicapped			03:16.5	03:18.8	03:16.9		
	1st P	Place Time - Handicapped	03:16.5						

Results Event # 11, 44, 49 - M2x

Order	Raw Time	Name	Lane	_	Place	Time	Name	Lane
1st boat	03:20.6	LBRA (Nunn)	Lane 5		1st	03:16.5	LBRA (Jacobs)	Lane 3
2nd boat	03:21.9	NSBR (Genest)	Lane 4		2nd	03:16.9	LBRA (Nunn)	Lane 5
3rd boat	03:23.5	LBRA (Jacobs)	Lane 3		3rd	03:18.8	NSBR (Genest)	Lane 4
4th boat		No Entry	Lane 1		4th		No Entry	Lane 1
5th boat		No Entry	Lane 2		5th		No Entry	Lane 2
6th boat		No Entry	Lane 6		6th		No Entry	Lane 6

Time	#	Event Category	Lane 1	Lane 2	Lane 3	Lane 4	Lane 5	Lane 6	Lane 7
2:20:00 PM	11, 44, 49	M2x	No Entry	CCHS (Fenick)	Casitas (Laine)	CCHS (Green)	SDRC (Randall)	No Entry	D
		Winning Time (Only!) Split Times		03:38.1	00:12.2	00:08.8	00:23.7		
		Finish Time 1st Place Time	03:38.1	03:38.1	03:50.3	03:46.9	04:01.8		
Ha	Fi	Age p 2X / 4+ for 1000 Meters inish Time - Handicapped Place Time - Handicapped	0 00:00.0 03:21.8	0 00:00.0 03:38.1	63 0:28.0 03:22.3	0 00:00.0 03:46.9	70 0:39.9 03:21.8	0 00:00.0	

Results Event # 11, 44, 49 - M2x

Raw Time Order Name Lane Place Time Name Lane 1st boat 03:38.1 03:21.8 CCHS (Fenick) Lane 2 1st SDRC (Randall) Lane 5 2nd boat Lane 4 03:22.3 03:46.9 CCHS (Green) 2nd Casitas (Laine) Lane 3 Lane 3 3rd boat 03:50.3 Casitas (Laine) 3rd 03:38.1 CCHS (Fenick) Lane 2 4th 4th boat 04:01.8 SDRC (Randall) Lane 5 03:46.9 CCHS (Green) Lane 4 5th boat No Entry Lane 1 5th No Entry Lane 1 6th boat No Entry Lane 6 6th No Entry Lane 6

Time	#	Event Category	Lane 1	Lane 2	Lane 3	Lane 4	Lane 5	Lane 6	Lane 7
2:30:00 PM	45	W4x	NAC (Everett)	NSBR (Radia)	SDRC (Collorafi)	BCT (Ross)	Casitas (Wolff)	NAC (Lawrence)	E
		Winning Time (Only!) Split Times	00:15.3	00:11.6	00:20.9		00:17.5	03:45.0	
		Finish Time 1st Place Time	04:00.3 03:45.0	03:56.6	04:05.9		04:02.5	03:45.0	
F		Age p 4X / 8+ for 1000 Meters inish Time - Handicapped lace Time - Handicapped	40 0:03.4 03:56.9 03:31.5	53 0:13.5 03:43.0	50 0:10.6 03:55.3	55 0:15.7	58 0:19.2 03:43.3	53 0:13.5 03:31.5	

Results Event # 45 - W4x

Order	Raw Time	Name	Lane	Place	Time	Name	Lane
1st boat	03:45.0	NAC (Lawrence)	Lane 6	1st	03:31.5	NAC (Lawrence)	Lane 6
2nd boat	03:56.6	NSBR (Radia)	Lane 2	2nd	03:43.0	NSBR (Radia)	Lane 2
3rd boat	04:00.3	NAC (Everett)	Lane 1	3rd	03:43.3	Casitas (Wolff)	Lane 5
4th boat	04:02.5	Casitas (Wolff)	Lane 5	4th	03:55.3	SDRC (Collorafi)	Lane 3
5th boat	04:05.9	SDRC (Collorafi)	Lane 3	5th	03:56.9	NAC (Everett)	Lane 1
6th boat		BCT (Ross)	Lane 4	6th		BCT (Ross)	Lane 4

Time	#	Event Category	Lane 1	Lane 2	Lane 3	Lane 4	Lane 5	Lane 6	Lane 7
2:40:00 PM	47, 48	W1x	No Entry	RowLA (Schumaker)	RowLA (Moreno)	RowLA (Shaich)	RowLA (Wilson)	No Entry	F
		Winning Time (Only!) Split Times		00:11.1	00:34.3		04:02.7		
		Finish Time 1st Place Time	04:02.7	04:13.9	04:37.1		04:02.7		
Ha	F	Age ap 1X / 2- for 1000 Meters inish Time - Handicapped Place Time - Handicapped	0 00:00.0 04:02.7	0 00:00.0 04:13.9	0 00:00.0 04:37.1	0 00:00.0	0 00:00.0 04:02.7	0 00:00.0	

Results Event # 47, 48 - W1x

Place	Time	Name	Lane
1st Place	04:02.7	RowLA (Wilson)	Lane 5
2nd Place	04:13.9	RowLA (Schumaker)	Lane 2
3rd Place	04:37.1	RowLA (Moreno)	Lane 3
4th Place		No Entry	Lane 1
5th Place		RowLA (Shaich)	Lane 4
6th Place		No Entry	Lane 6

Time	#	Event Category	Lane 1	Lane 2	Lane 3	Lane 4	Lane 5	Lane 6	Lane 7
2:50:00 PM	17, 18, 50	M4x	No Entry	NSBR (Genest)	LBRA (Cooper)	Casitas (Tanhauser)	CCHS (Torres)	No Entry	G
		Winning Time (Only!)		03:09.8					
		Split Times			00:02.7	01:02.1	00:11.4		
		Finish Time		03:09.8	03:12.5	04:11.9	03:21.2		
		1st Place Time	03:09.8						
		Age	0	39	36	58	0	0	
		p 4X / 8+ for 1000 Meters	00:00.0	0:02.9	0:01.6	0:19.2	00:00.0	00:00.0	
		inish Time - Handicapped		03:06.9	03:10.9	03:52.7	03:21.2		
	1st P	Place Time - Handicapped	03:06.9						

Results Event # 17, 18, 50 - M4x

Order	Raw Time	Name	Lane	Place	Time	Name
1st boat	03:09.8	NSBR (Genest)	Lane 2	1st	03:06.9	NSBR (Genest)
2nd boat	03:12.5	LBRA (Cooper)	Lane 3	2nd	03:10.9	LBRA (Cooper)
3rd boat	03:21.2	CCHS (Torres)	Lane 5	3rd	03:21.2	CCHS (Torres)
4th boat	04:11.9	Casitas (Tanhauser)	Lane 4	4th	03:52.7	Casitas (Tanhauser)
5th boat		No Entry	Lane 1	5th		No Entry
6th boat		No Entry	Lane 6	6th		No Entry

Handicapped Results

Lane Lane 2

Lane 3

Lane 5

Lane 4

Lane 1

Lane 6

Time	#	Event Category	Lane 1	Lane 2	Lane 3	Lane 4	Lane 5	Lane 6	Lane 7
3:00:00 PM	17, 18, 50	M4x	No Entry	No Entry	CCHS (Green)	LBRA (Van Blom)	SDRC (Randall)	No Entry	н
		Winning Time (Only!)				03:11.1			
		Split Times			00:43.7		00:47.9		
		Finish Time			03:54.8	03:11.1	03:59.0		
		1st Place Time	03:11.1						
		Age	0	0	0	61	57	0	
Ha	ndica	p 4X / 8+ for 1000 Meters	00:00.0	00:00.0	00:00.0	0:23.1	0:18.0	00:00.0	
		inish Time - Handicapped			03:54.8	02:48.0	03:41.0		
	1st P	Place Time - Handicapped	02:48.0						

Results Event # 17, 18, 50 - M4x

Order	Raw Time	Name	Lane	Place	Time	Name	Lane
1st boat	03:11.1	LBRA (Van Blom)	Lane 4	1st	02:48.0	LBRA (Van Blom)	Lane 4
2nd boat	03:54.8	CCHS (Green)	Lane 3	2nd	03:41.0	SDRC (Randall)	Lane 5
3rd boat	03:59.0	SDRC (Randall)	Lane 5	3rd	03:54.8	CCHS (Green)	Lane 3
4th boat		No Entry	Lane 1	4th		No Entry	Lane 1
5th boat		No Entry	Lane 2	5th		No Entry	Lane 2
6th boat		No Entry	Lane 6	6th		No Entry	Lane 6

Time	#	Event Category	Lane 1	Lane 2	Lane 3	Lane 4	Lane 5	Lane 6	Lane 7
3:10:00 PM	51	X2x	No Entry	No Entry	LBRA (Nunn)	LBRA (Hambleton)	No Entry	No Entry	I
		Winning Time (Only!) Split Times			03:31.7	00:53.6			
		Finish Time 1st Place Time	03:31.7		03:31.7	04:25.3			
Age Handicap 2X / 4+ for 1000 Meters Finish Time - Handicapped 1st Place Time - Handicapped		0 00:00.0 03:27.5	0 00:00.0	41 0:04.2 03:27.5	70 0:39.9 03:45.4	0 00:00.0	0 00:00.0		

Results Event # 51 - X2x

Order	Raw Time	Name	Lane
1st boat	03:31.7	LBRA (Nunn)	Lane 3
2nd boat	04:25.3	LBRA (Hambleton)	Lane 4
3rd boat		No Entry	Lane 1
4th boat		No Entry	Lane 2
5th boat		No Entry	Lane 5
6th boat		No Entry	Lane 6

Time	#	Event Category	Lane 1	Lane 2	Lane 3	Lane 4	Lane 5	Lane 6	Lane 7
3:20:00 PM	52	X4x	No Entry	No Entry	LBRA (Unknown)	RowLA (Abrieu Motta)	No Entry	No Entry	J
		Winning Time (Only!) Split Times			01:25.8	03:16.7			
		Finish Time 1st Place Time	03:16.7		04:42.5	03:16.7			
Age Handicap 4X / 8+ for 1000 Meters Finish Time - Handicapped 1st Place Time - Handicapped		0 00:00.0 03:12.8	0 00:00.0	0 00:00.0 04:42.5	41 0:03.9 03:12.8	0 00:00.0	0 00:00.0		

Results Event # 52 - X4x

Order	Raw Time	Name	Lane	Place	Time	Name
1st boat	03:16.7	RowLA (Abrieu Motta)	Lane 4	1st	03:12.8	RowLA (Abrieu Motta)
2nd boat	04:42.5	LBRA (Unknown)	Lane 3	2nd	04:42.5	LBRA (Unknown)
3rd boat		No Entry	Lane 1	3rd		No Entry
4th boat		No Entry	Lane 2	4th		No Entry
5th boat		No Entry	Lane 5	5th		No Entry
6th boat		No Entry	Lane 6	6th		No Entry

Time	#	Event Category	Lane 1	Lane 2		Lane 3	Lane 4	Lane 5	Lane 6	Lane 7
3:30:00 PM	53	X8+	No Entry	NSBR	(Koop)	LARC (Unknown)	BCT (Unknown)	Casitas (Gerard)	No Entry	К
		Winning Time (Only!)		03:18.1		03:18.1				
		Split Times		00:	03.0		00:09.5	00:11.9		
		Finish Time		03:	21.1	03:18.1	03:27.6	03:30.0		
		1st Place Time	03:18.1							
		Age	0	2	19	0	0	46	0	
Handicap 4X / 8+ for 1000 Meters		00:00.0	0:0	9.7	00:00.0	00:00.0	0:07.2	00:00.0		
	Finish Time - Handicapped			03:	11.4	03:18.1	03:27.6	03:22.8		
1st Place Time - Handicapped		03:11.4								

Results Event # 53 - X8+

Raw Time Order Name Lane Place Time Name Lane 1st boat 03:18.1 03:11.4 NSBR (Koop) LARC (Unknown) Lane 3 1st Lane 2 2nd boat Lane 2 03:21.1 NSBR (Koop) 2nd 03:18.1 LARC (Unknown) Lane 3 3rd boat 03:27.6 BCT (Unknown) Lane 4 3rd 03:22.8 Casitas (Gerard) Lane 5 4th 4th boat 03:30.0 Casitas (Gerard) Lane 5 03:27.6 BCT (Unknown) Lane 4 5th boat No Entry Lane 1 5th No Entry Lane 1 6th boat No Entry Lane 6 6th No Entry Lane 6